

Wall Mount Speaker WL416





OWNER'S MANUAL


Thanks for purchasing PA speaker system of ZABKZ series. All of ZABKZ series products have been tested strictly before shipping. ZABKZ series PA speaker system is widely used in hotel, trade building, supermarket, school, entertainment, etc. It's the most ideal choice of you! In order to facilitate installing, modulating and running please read this manual carefully before setup.

FEATURES:

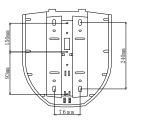
- Line Voltage 70/100V, Rated Power 25W, Max. Sound Pressure Level 104±2dB, Effective Frequency Range 60Hz-20kHz;
- Weight 3.2kg, expanded installation options. 4 speakers can be combined into a 360° dispersion speaker system fixed by a quadrangle bracket (optional);
- Made of high quality engineering plastic, long-term durability, never out of shape and fade;
- Sensitivity 90±2dB, long life, sounds clear and sonorousness.

FREQ. RESPONSE

(dB SPL, 1W, 1m)

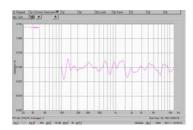


HANGING HOLE

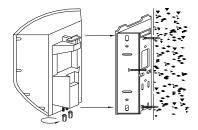


DISTORTION

(THD< 3% 1W, 1m, 100Hz-10kHz)



NAIL FOR MOUNT



INSTALLATION

- 1 Screw off the screw caps at the bottom, remove the bracket from the speaker box and fix it on the wall; Combine the speaker box with the bracket and screw down using screw caps;
- 2 Connect audio broadcasting wire to the terminals according to the table below;

Power Line voltage Terminals	70V	100V
RedBlue	13W	25W
RedWhite	25W	XX

3. Position the speaker, then adjust the direction of it and examine whether it is steady.

GUANGZHOU DSPPA AUDIO CO., LTD

www.abk-pa.com